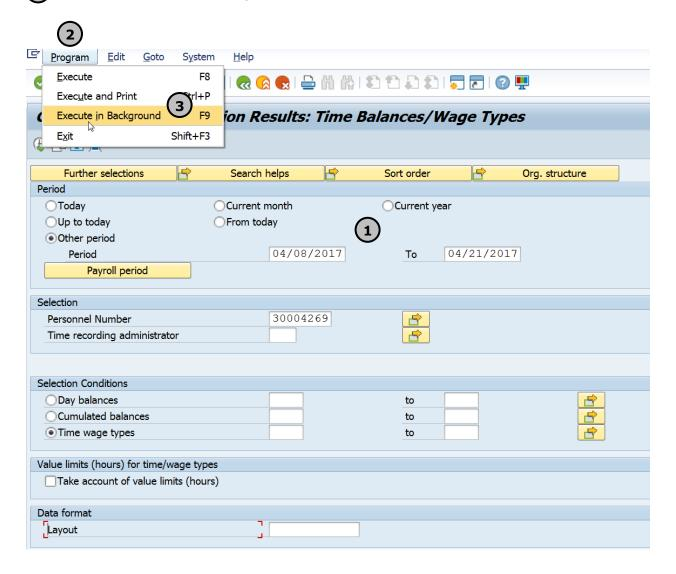
Issued 05.22.17

Because some reports take a considerable amount of time to process, you have the option to run your reports in the background. Running long reports after hours reduces the load on the SAP servers and improves response time for routine transactions that are executed during normal business hours.

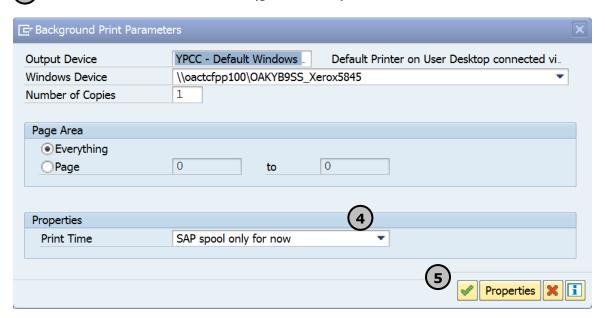
- 1 Enter the selection values for the report period.
- 2 Click on "Program" from the menu bar.
- (3) Click on "Execute in background" from the submenu.



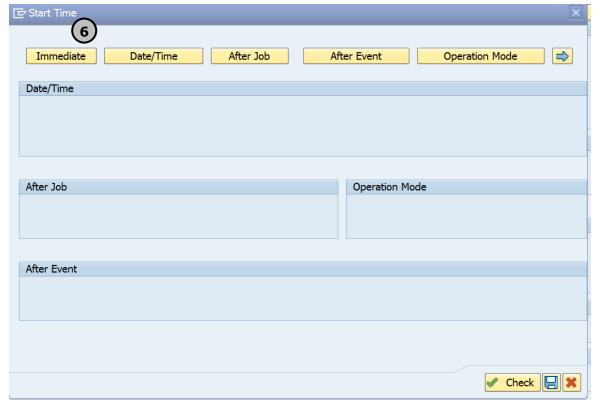


Issued 05.22.17

- Make sure the Print Time is set to "SAP spool only for now".
- Click on the "Continue" icon (green check).



6 Click on the "Immediate" box.

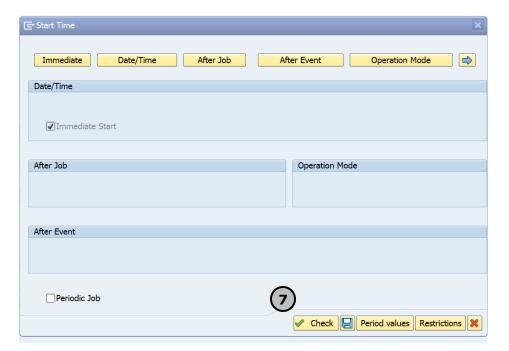




Issued 05.22.17



Click on the save (disk) icon.



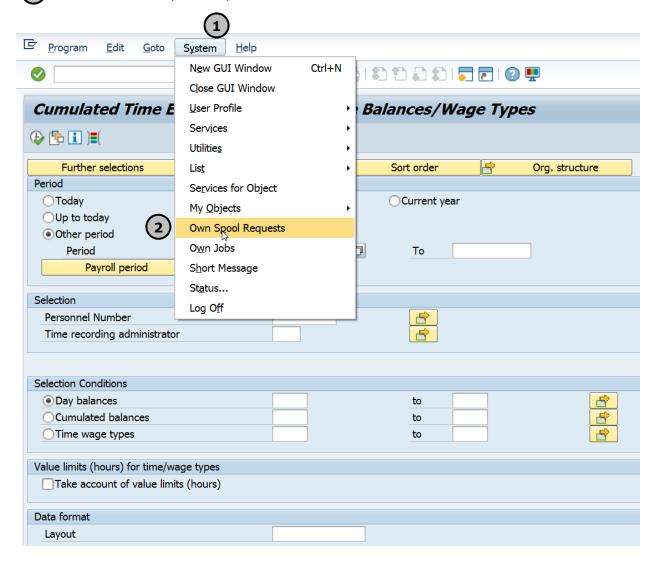


A message will generate indicating that a background job was scheduled to run, i.e. "Background job was scheduled for program RPTBAL00".



Issued 05.22.17

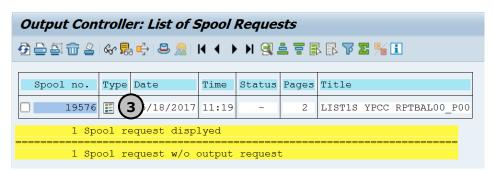
- To view the executed report, click on "System" from the menu bar.
- (2) Click on "Own Spool Requests" from the submenu.



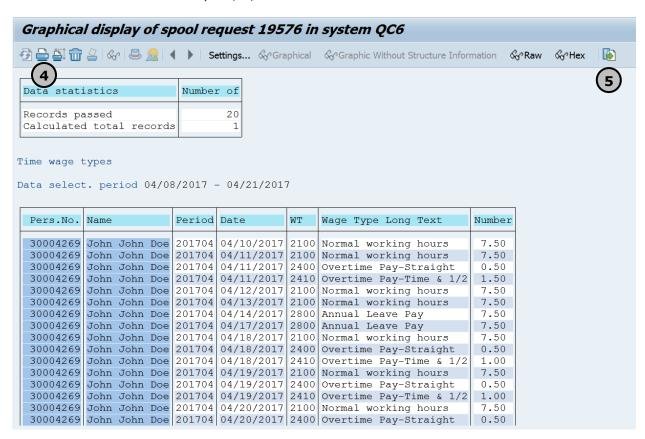


Issued 05.22.17





- To print the document, click on the "Print directly" icon.
- To export the data into an Excel spreadsheet, click on the save to local file icon and continue to follow steps 6, 7, 8 and 9.

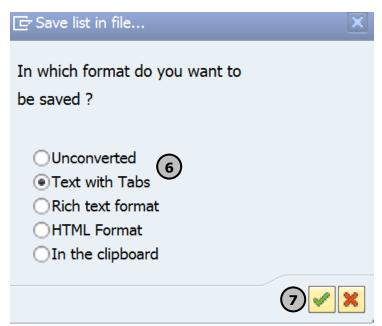




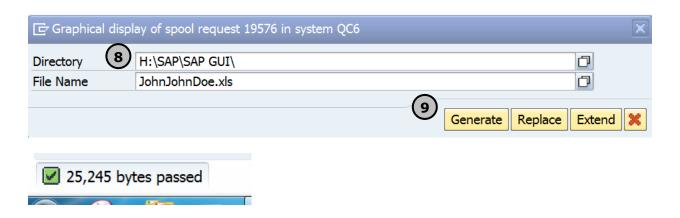
Issued 05.22.17







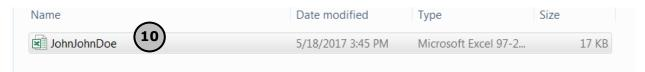
- Add the file name extension that appropriately describes your file.
- **9** Click on the "Generate" box.





Issued 05.22.17

Locate the excel spreadsheet.



Acknowledge that you want to open your document by click on "Yes".



12) Format your document as necessary.

4	Α	В	С	D	Е	F	G	Н	I	J	K	L
1												
2		Data statistics				Number o	f					
3												
ļ		Records passed				20						
5	Calculated total reco		rds		1							
5												
7	Time wag	e types			(12)							
3												
)	Data selec	Data select. period		04/08/20	17 - 04/21/	2017						
0												
1												
2		Pers.No.	Name		Period		Date	WT	Wage Type	Number		
3												
4		30004269	John John	Doe	201704		#######	2100	Normal wo	7.5		
5		30004269	John John	Doe	201704		#######		Normal wo			
6		30004269	John John	Doe	201704		#######		Overtime f			
7		30004269	John John	Doe	201704		#######	2410	Overtime f	1.5		
8			John John		201704		#######	2100	Normal wo	7.5		
9		30004269	John John	Doe	201704		#######	2100	Normal wo	7.5		
0		30004269	John John	Doe	201704		#######	2800	Annual Lea	7.5		
1		30004269	John John	Doe	201704		#######	2800	Annual Lea	7.5		
2			John John		201704		#######	2100	Normal wo	7.5		
23		30004269	John John	Doe	201704		########	2400	Overtime f	0.5		



Issued 05.22.17

Questions?

If you have any questions about running SAP reports in the background, please submit an **HR help desk ticket** in the time category. You can also call the HR Service Center, Agency Services & Operations Division at 877.242.6007, Option 2.

